

# Supercritical Fluid Chromatography Low-Cost, Fast, Green Technology



# Low-Cost, Fast, Green Technology

Over the years, JASCO has responded to the growing emphasis on reducing chemical waste by offering an alternative to traditional HPLC with a full line of "green" SFC/SFE products. The reduction in the use of organic solvents has cost, health, and safety benefits as well as faster, cleaner sample recovery during experimental procedures. These advantages are a result of supercritical fluids liquid-like densities offering higher solubility and increased column loading. They have low viscosity and are highly diffuse enabling faster separation and extraction.

# The JASCO Advantage

JASCO's modular SFC/SFE platforms have been optimized and refined over the last 20 years to provide reliable, worry-free performance for a wide variety of applications.

- The patented JASCO back-pressure regulator employs a high-speed switching valve to ensure that a constant back pressure is maintained at all times, regardless of the gas flow rate. Most other systems use a restriction device which is flow dependent and hence is unable to provide the essential constant pressure conditions. The JASCO design has the additional benefit of very low dead volume (below 10 µL) which prevents fractions from re-mixing. It also presents a significant reduction in any precipitation buildup in the flow line.
- JASCO offers a wide range of detectors with high pressure cells UV, Diode Array (real-time collection of 3-D spectra and chromatograms), and the only CD detector available for SFC.
- Our analytical SFC/SFE systems can be converted easily to HPLC.
- JASCO's modifier delivery pumps guarantee stable delivery performance even at high flow rates.
- JASCO offers a truly modular system from a simple extractor to a complex multi-instrument system that shares the same basic components.
- JASCO offers multiple configurations, please ask your local sales agencies.

# Contents

- 2 Features and Benefits
- 3 SFC Components
- 3-4 Carbon Dioxide Pumps
- 5-6 Modifier Delivery Pumps
- 7 Autosampler
- 8-9 Column Ovens

- 9-10 Detectors
- 11 Back Pressure Regulators
- 12 Temperature Control Units
- 13 Valves
- 14 Vessels
- 15 Analytical Systems

- 16-18 Extraction Systems
- 17-18 Fully Automated Residual Pesticide Extraction Systems
- 19-20 Preparative SFC
- 21 Software
- 22 Service and Support
- 23 Training Seminars

# Supercritical Carbon Dioxide Pumps PU-2080-CO<sub>2</sub>/PU-2086-CO<sub>2</sub>/PU-2088-CO<sub>2</sub>

Supercritical fluid systems require a pump for transferring liquid carbon dioxide. JASCO offers the PU-2080-CO<sub>2</sub> for analysis applications, the PU-2086-CO<sub>2</sub> for applications ranging from analysis to preparative isolation, and the PU-2088-CO<sub>2</sub> for high-volume, preparative isolation.

# PU-2080-CO<sub>2</sub> Supercritical Carbon Dioxide Pump (Analytical Range)

This carbon dioxide transfer pump is for analysis applications. It employs Slow Suction-Quick Delivery (SSQD), recognized for low pulsation as its pumping mechanism, thereby enabling stable transfer. It enables transfer at a stable compositional ratio when using it along with a modifier pump, thereby achieving separation and extraction with high reproducibility. The PU-2080-CO<sub>2</sub> also makes it possible to build an extremely compact analysis system without requiring any external cooling equipment.

PU-2080-CO2

PU-2086-CO2



# PU-2086-CO<sub>2</sub> Supercritical Carbon Dioxide Pump (Semi-Preparative)

This dual-head supercritical carbon dioxide pump is for applications ranging from analysis to preparative isolation. It employs a specially shaped cam to achieve stable pumping performance up to a high flow rate. A single system can be used to analyze batches and perform purity inspections. It also conserves space by combining the PU-2086 with a compact cooling head.

# Supercritical Fluid Components



# PU-2088-CO<sub>2</sub> Supercritical carbon dioxide pump (Preparative)

This dual-head supercritical carbon dioxide pump is specifically designed for preparative isolation. Due to its ability to transfer carbon dioxide at a stable rate of 10 to 120 mL/min, it can process large volumes of samples up to about 30 mm of column internal diameter for preparative SFC applications and up to 1L of vessel volume for extraction applications.

Model name	PU-2080-CO2	PU-2086-CO2	PU-2088-CO2
Type of pump	SSQD method (Slow Suction-Quick Delivery)		
Flow rate setting	0.001~10 mL/min	0.001~20 mL/min	0.1~150.0 mL/min
Flow rate range	0.2~7 mL/min	0.5~15 mL/min	5.0~120.0 mL/min
Pressure range	0~30 MPa	0~30 MPa (less than 15 mL/min) 0~25 MPa (more than 15 mL/min)	0~30 MPa
Max. pressure	0~35 MPa	0~35 MPa	0~35 MPa
Time programming	Flow rate, Upper pressure limit, Lower pressure limit, solvent switching		
Materials	All materials in contact with solvent are sapphire, ceramic, stainless steel, fluorocarbon polymer, PEEK		
Cooling method	Peltier built-in	cooling jacket (circulation bath is required.)	
Dimension	225(W)x430(D) x315(H) mm Approx. 22 kg	150(W)x575(D)x150(H) mm Approx. 11 kg	350(W)x700(D) x260(H) mm Approx. 45 kg
Power input voltage	AC 100~240V, 50/60Hz	AC 100~240V, 50/60Hz	AC 100~240V, 50/60Hz
Power consumption	500VA	185VA	600VA

#### Delivery capacity at normal flow rate range

				•
Flow rate (mL/min) 0.2	0.5	7	15	120
PU-2080-CO2				
PU-2086-CO2				
PU-2088-CO2				

# Modifier Delivery Pumps PU-2085/PU-2080/PU-2089/PU-2086/PU-2088

Supercritical fluid systems that use carbon dioxide add a modifier solvent when boosting the degree of extraction freedom. Achieving a stabilized compositional ratio (0.1 to 50%) is crucial to performing separation analysis, requiring a pump that performs stable fluid transfer. The PU-2080, PU-2085, PU-2086, PU-2088, and PU-2089 transfer pumps renowned for the use in HPLC, are the optimal choice for pumping modifier solvent.

## PU-2085/2080 Semi-micro/Analytical HPLC pump

These pumps are capable of low-pulse pumping due to optimizations of the pump head, check valve, plunger, and other parts, thereby delivering a stable baseline. JASCO's proprietary SSQD pumps deliver co-solvent at a stable rate with low pulsation. The PU-2085 is particularly efficient at pumping in the low flow range. The PU-2085 and PU-2080 are optimal for pumping 0.1 to 3 mL/min and 0.3 to 7 mL/min, respectively.



# PU-2089 4-solvent low pressure gradient pump

The PU-2089 is an all-in-one quaternary pump that delivers all the functionality of the PU-2080 HPLC pump, the LG-2080-04 four-solvent low-pressure gradient unit, and the DG-2080-54 four-solvent degasser. The PU-2089 can switch between four different modifier solvents.

## PU-2086 Preparative pump

This pump employs a dual plunger system optimal for high-flow pumping. It handles applications up to 20 mL/min and can be used for analyzing preparative samples injected at high volumes. The unit is the same size as the PU-2080 and saves space even when combined with a high-flow pumping system.





PU-2086

inge
60

# PU-2088 High-flowrate pump

This unit is a modifier solvent pump developed for preparative SFC. The usual flow rate range is between 5 and 60 mL/min and when used with the PU2088-CO<sub>2</sub> enables the processing of high-volume samples.

Model name	PU-2085	PU-2080	PU-2089	PU-2086	PU-2088
Type of pump	SSQD method (Slow Suction-Quick Delivery)				
Flow rate setting	0.001~4 mL/min	0.001~10 mL/min	0.001~10 mL/min	0.001~20 mL/min	0.1~70 mL/min
Flow rate range	0.1~3 mL/min	0.3~7 mL/min	0.3~7 mL/min	1~15 mL/min	5~60 mL/min
Pressure range	0~30 MPa	0~30 MPa	0~30 MPa	0~30 MPa (less than 15 mL/min) 0~25 MPa (more than 15 mL/min)	0~30 MPa
Max. pressure	0~50 MPa	0~50 MPa	0~50 MPa	0~50 MPa	0~50 MPa
Time programming	Flow rate, Upper pressure limit, Lower pressure limit, solvent switching				
Materials	All materials in contact with solvent are sapphire, ceramic, stainless steel, fluorocarbon polymer, PEEK				
Dimension	150(W)x470(D) x150(H) mm	150(W)x470(D) x150(H) mm	150(W)x470(D) x225(H) mm	150(W)x470(D) x150(H) mm	350(W)x470(D) x260(H) mm
Weight	Approx. 10 kg	Approx. 10 kg	Approx. 14.3 kg	Approx. 10 kg	Approx. 34 kg
Power input voltage	AC 100~240V, 50/60Hz	AC 100~240V, 50/60Hz	AC 100~240V, 50/60Hz	AC 100~240V, 50/60Hz	AC 100~240V, 50/60Hz
Power consumption	185 VA	185 VA	185 VA	185 VA	600VA

# Autosampler for SFC AS-2059-SF

The AS-2059-SF autosampler is used to measure multiple-specimen samples.

#### AS-2059-SF Autosampler

When using supercritical carbon dioxide as a mobile phase, it replaces the content of the sample loop with supercritical carbon dioxide with each injection. Continuous introductions of samples requires the aspiration of the next sample after safely discharging the carbon dioxide in the sample loop and fully replacing it with an organic solvent. The AS-2059-SF can safely discharge carbon dioxide in the sample loop and continuously inject samples. The injection method can be selected as either a fixed injection volume that fills the entire sample loop or a variable injection volume that introduces the sample in a portion of the sample loop. The variable injection volume method is also capable of full injection with zero sample loss.

# **Temperature Control**

The optional thermostat accessory (TC-2059) can control the temperature of the sample between 4°C and 60°C in 1°C increments (temperature control precision:  $\pm$ 1°C).



Sample injection method:	Variable sample volume injection method or fixed volume injection method
Number of samples:	<ul> <li>120 (2.0 μL vials, standard rack)</li> <li>54 (Large volume, 4.0 mL vials)</li> <li>224 (300, 600 μL vials, micro-volume rack)</li> <li>384 x2 (384-wells microplate X 2, microplate rack)</li> </ul>
Sample loop:	5 µL
Injection volume:	0.1 to 100 μL (0.1 μL increments) (Standard, volumes over 10 μL require loop replacement.) 1 to 1000 μL (1.0 μL increments) (Optional, large volume injection kit is required.)
Reproducibility:	RSD 0.5% or less (When fixed loop, 20 µL injection)
Contamination:	0.01% or less (When fixed loop, 5 μL injection)
Injections per vial:	1 to 99
Analysis time setting:	0.1 to 999.9 min (0.1 min increments)
Max. usable pressure:	30 MPa
Temperature setting ranges:	Optional, 4°C to 60°C (Precision : ±1°C)
Materials:	All materials in contact with solvent are ceramic, stainless steel, fluorocarbon polymer, PEEK

# Column Ovens CO-2060/CO-2065/SFC-Sro

Density changes due to changes in temperature have a major impact on the separation and extraction process on supercritical fluid systems. Achieving stable extraction efficiency and peak retention times requires the use of an oven to precisely control extraction vessels and regulate column temperature. JASCO offers the CO-2060, which is capable of temperature control at or below room temperature and the CO-2065 and SFC-Sro. The SFC-Sro is designed for temperature control for cup-shaped, high-pressure vessels and it includes a mixing function.



# CO-2060/2065 Column Oven

The CO-2060/2065 ovens are capable of temperature control with a precision of  $\pm 0.1^{\circ}$ C with excellent reproducibility. The CO-2060 is for heating and cooling, while the CO-2065 is for heating only. Both models detect abnormal temperatures and solvent leaks and include a function for shutting off the heat. A manual indicator, preheating coil, reaction coil, and other such devices can be installed on both the CO-2060 and the CO-2065. Furthermore, the CO-2060 can easily perform not only cooling (used for optical isomer separation columns), but also temperature increases and decreases by the use of a time program.



# SFC-Sro Column Oven

The SFC-Sro oven is capable of heating from room temperatures +20°C to 150°C and supports not only ordinary columns and extraction vessels, but also cup-shaped, high-pressure vessels. Inserting a mixer enables the efficient mixing of the vessels' contents, improving reaction efficiency within supercritical carbon dioxide.

SFC-Sro

Model name	CO-2060	CO-2065	SFC-Sro
Temperature control method	Heater, Peltier	Heater	Heater
Temperature control range	15 °C below ambient to 80°C	10°C above ambient to 80°C	20°C above ambient to 150°C
Accuracy	±0.1°C (When temperature is set at 40°C.)	±0.1°C (When temperature is set at 40°C.)	±0.3°C
Stirrer	None	None	Included (100 to 1000 rpm)
Safety check	Heater power shut off when unusually high temperature or flammable solvent leaks are detected.	Heater power shut off when unusually high temperature or flammable solvent leaks are detected.	Heater power shut off when unusually high temperature is detected.
Column compartment	110(W) × 415(H) × 83(D) mm	110(W) × 415(H) × 83(D) mm	240(W) × 245(H) × 200(D) mm
Dimensions	150(W) × 465(H) × 470(D) mm	150(W) × 465(H) × 470(D) mm	310(W) × 460(H) × 460(D) mm
Weight	Approx. 19 kg	Approx. 15 kg	Approx. 20 kg
Power requirements	100~220V, AC, 50/60Hz	100~220V, AC, 50/60Hz	100~120V, AC, 50/60Hz
Power consumption	Approx. 355VA	Approx. 230VA	Approx. 650VA

# Detectors UV-2070/2075/MD-2010/2015/CD-2095

Evaluating optical characteristics under a supercritical state requires a detector and a high-pressure resistant cell. Monitoring samples in supercritical fluid is possible by replacing the flow cell section of JASCO's liquid chromatography detector with a highpressure resistant cell.

## UV-2070/2075 UV/Vis Detector

The UV-2070/2075 UV/Vis detector combines high performance, multifunctionality, and superior operability for most standard detection techniques in chromatography.

UV-2070/2075



#### MD-2010/2015 Diode Array Detector

Multichannel detectors are currently used in the same manner as general-purpose detectors. The MD-2010 and 2015 deliver high resolution and high sensitivity as a result of an optimized optical system and redesigned data processing circuits. They also can be used as standalone detectors, even without a data station. These detectors are equipped with a four-channel analog output terminal. Both time and wavelength accumulation can be set and samples can be measured in the optimal state for the desired sensitivity and resolution.



## **CD-2095 Circular Dichroism Chiral Detector**

This detector measures optical isomers with circular dichroic absorption between 220 and 420 nm with high sensitivity and excellent selectivity. The CD-2095 is generally 10 to 100 times more sensitive than an optical rotation detector. It can measure both CD and UV chromatograms as well as g-factor (CD/UV) chromatograms. Since g-factor in particular has a proportional relationship with the compositional ratio of optical isomer samples, the CD-2095 can perform compositional measurements and high purity fractionation for non-separated peaks. In addition, spectral measurements for CD and UV are possible by stopped-flow spectrometry.

SFC High Pressure F Detector	low Cells Description
UV Detector	High pressure flow cell unit, L=5mm, 4uL gasket: PEEK, window: quartz
UV Detector	High pressure preparative cell unit, L=1mm
Multi-Channel quartz	High pressure flow cell unit, L=5mm gasket: Pb, window: Detector
Multi-Channel window: quartz	High pressure preparative cell unit, L=1mm gasket: PEEK, Detector
CD Detector	High pressure flow cell unit, L=20mm
CD Detector	High pressure preparative cell unit, L=1mm gasket: PEEK, window: sapphire

# **Back Pressure Regulators** BP-2080/BP-2080-M

Changes in pressure can greatly vary the characteristics of SFC. Achieving extraction and chromatograms with high reproducibility on a supercritical fluid system requires a device that can perform pressure control in a stable manner. JASCO offers the BP-2080, which is capable of automatic pressure control, and the BP-2080-M, which is capable of manual pressure control.

#### BP-2080/2080-M Back Pressure Regulator

The BP-2080 and BP-2080-M employ a patented flow-switching valve (FSV) mechanism that enables stable system pressure control even at the lowest volume limit possible. The FSV mechanism regulates pressure by controlling the channel opening while a needle vibrates at a high rate of speed. This prevents blockages due to high-viscosity elution samples and solidified samples, which can be a problem with static pressure regulators. This enables stable system pressure, even during long-term continuous operation. Since the BP-2080 has a time program feature that can control pressure and temperature according to the passage of time, it makes it easy to automate analysis work. The BP-2080M offers manual control for the volume passing through the opening in the FSV mechanism.



BP-2080

SFC Vch-Bp 6-Way Valve Changer-**Fraction Collector** 

The SFC-Vch-Bp is an option for the BP-2080 that can be attached to the pressure control section of the BP-2080/BP-2080-M. It features a one-channel switching valve and one high-pressure 1-in-6-out valve. This option automatically separates the fluid eluted from the BP-2080 into test tubes or sample bins. The channel switching valve is used for selecting either collection or discharge, while the high-pressure 1-in-6-out valve connects downstream from the channel switching valve to function as 6-way branching valve.



# Temperature Control Units HC-2068-01/HE-2068-01-04/CH-201/CCA-1111

Achieving extraction and chromatograms with high reproducibility on a supercritical fluid system requires stable temperature control.

## HC-2068-01/HE-2068-01-04 Heater Controller

The HC-2068-01 is a temperature controller for heating supercritical fluid. HE-2068-01 to 04 are heat exchangers that are used in conjuction with the HC-2068-01, and are necessary when performing preparative chromatography and high-volume extraction. These heat exchangers are constructed with stainless steel piping and are used to continuously heat the fluid flowing within the piping. The HE-2068-01 is mainly used for heating fluid before preparative isolation. The HC-2068-02 is primarily used after preparative isolation, while the HC-2068-04 is used to prevent icing at the output of the automatic pressure control valves and to heat samples.



# TI-2068-01 Temperature Indicator

The TI-2068-01 is a compact, space-saving temperature indicator. Multiple units can be used simultaneously.



T1-2068-01

# **Circulating Thermostatic Baths**

These units use a variety of circulating thermostatic baths to cool carbon dioxide for the PU-2086-CO<sub>2</sub> and PU-2088-CO<sub>2</sub> as well as to circulate the heat that controlls the temperature of the high-pressure vessels.

# Valves HV-2080-01/HV-2080-03/SFC-Evc-Sr/SV-500-8/Safety Valve

JASCO offers a variety of valves available for system upgrades, including automatic valves for channel switching and distributing, stop valves for cutting off channels, and mechanical safety valves for ensuring system safety.

## HV-2080-01/HV-2080-03/SFC-Evc-Sr Valve Unit

The HV-2080-01 is a two-channel selection valve, while the HV-2080-03 is a 1-in-6 distributing valve. Both models are high-pressure valves for automatically controlling channel switching. The SFC-Evc-Sr is a high-pressure valve unit that incorporates two 1-in-6-out valves. It is particularly useful in combination with the SCF-Sro for switching between multiple extraction vessels.



## SV-500/SV-500-8 Stop Valve

These valves are used to manually open and close the channel. When using carbon dioxide, these valves can stop its supply to the system and make pump conditioning easy by attaching one to the output side of a pump. The valves improve system operability and maintainability.





SV-500

SV-500-8



Safety valve

# Supercritical Fluid Vessels



# **View Cells**

View Cells are capable of extracting samples under a supercritical state via the observation window and monitoring their reaction processes in real time. JASCO offers the SFC-VCI with two windows in the vessel cylinder and the SFC-VCT, which offers three windows that provide a view in the vertical direction as well.



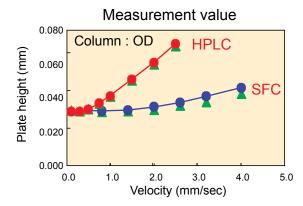
# Supercritical Fluid Analytical



# SFC

The physical characteristics exhibited by supercritical fluid include a diffusion coefficient of dissolved molecules that is a hundred times greater than it is in liquid and a viscosity that is at least one figure smaller. A supercritical fluid chromatography system, which employs such a medium as a mobile phase, can be expected to serve as a separation analysis method that can rapidly perform separation without any drop in separation efficiency, even at fast flow rates, due to a rapid mass transfer inside the column when compared with high-speed liquid chromatography that uses liquid as the mobile phase.

In addition, when carbon dioxide is used as the medium, evaporation will occur simply by keeping the separated and fractionated sample at a constant temperature, making this one of the techniques capable of highly efficient purification with few post-processing hassles, such as elimination solvents after preparative isolation. This offers a number of advantages, including cost savings related to the expense of purchasing and discarding organic solvents, and high throughput analysis and preparative isolation due to rapid separation over a short period of time. As a gradient elution technique, SFC is able to vary the three parameters of pressure, temperature, and modifier solvent volume. It can be effectively used when separating oligomers and constituents with differing characteristics. (The temperature gradient requires the use of a column oven that continuously varies temperature over time.)



# Supercritical Fluid Extraction (SFE) Systems

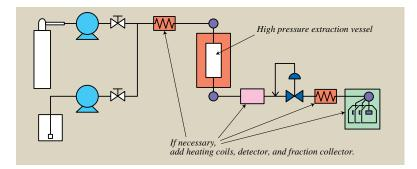
Supercritical fluid extraction (SFE) is a technique that adds a supercritical fluid of an extraction medium to a sample containing a constituent targeted for extraction, using the difference in solubility compared with the extraction medium to carry out the extraction procedure. Using supercritical carbon dioxide as an extraction medium has many advantages and is used in a variety of fields. Extraction by means of supercritical carbon dioxide can be expected to improve efficiency, including shorter extraction times and simplified procedures when compared with extraction techniques that employ organic solvents. In addition, it offers easier solvent elimination and concentration procedures. Since its critical temperature is a low 31°C or so, it enables extraction at a near-room temperature state or in a carbon dioxide atmosphere devoid of oxygen. This makes it a technique that is ideal for materials that exhibit temperature instability or constituents that are susceptible to oxidation. Furthermore, it has received recent attention as an environmentally friendly extraction technique that does not use hazardous organic solvents, as has been advocated by the green chemistry movement in recent years.

Applications for SFE include the extraction of active constituents, including various flavors and medicinal constituents from natural products, docosahexaenoic acid (DHA), advanced unsaturated fatty acids and fatty esters such as eicosapentaenoic acid (EPA), fat-soluble vitamins, and pharmaceuticals. Other applications include the elimination of unwanted constituents, such as decaffeination and desolvation within tablets. It also can be applied to the preprocessing of analysis samples, including HPLC and GC.



# Supercritical Fluid Extraction System - Configuration

The figure below shows the basic configuration and flow path of a supercritical carbon dioxide extraction system. In this system, a supercritical carbon dioxide pump, a modifier solvent transfer pump, an extraction vessel, a thermostatic bath, and an automatic back-pressure regulation valve are connected to the downstream end. The extraction vessel can either be a column or cupped vessel, depending on the state of the extraction sample. There is a wide variety of volume types. Extraction parameters include pressure, temperature, and co-solvent/volume. These parameters can be changed to set the optimal conditions.



# Fully Automated Residual Pesticide Extraction Systems

# Residual Pesticide Extraction System 3 (10mL)



# Supercritical Fluid Supercritical Fluid Extraction (SFE)



# Residual Pesticide Extraction System 1 (50 mL)

Attention is being focused on extraction techniques using supercritical carbon dioxide for trace pesticides left behind on food products and in soil. Residual pesticide extraction systems that use supercritical carbon dioxide are a topic of interest at present. JASCO has a lineup of residual pesticide extraction systems equipped with these characteristics.

#### Features

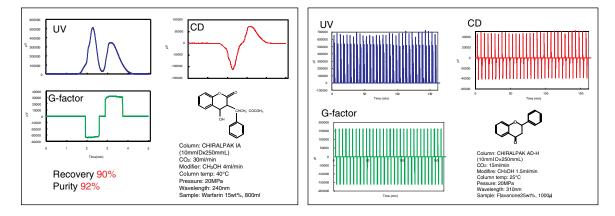
- Simple operation
- Quick extraction about 30 to 60 minutes per sample, which is one-third to one-forth the processing time of conventional techniques
- · Eliminates trace pesticides the extract is collected in a trap column
- · Minimal extract cleanup also roughly separates impurities in trap column
- Blockages and contamination are minimized the trap column and piping is washed each time
- · Low running costs carbon dioxide is highly pure and inexpensive
- The system is safe and environmentally friendly because carbon dioxide is non-toxic and nonflammable.

#### Flexibility

- Capacity of extraction vessels: 10 mL or 50 mL. The 10 mL vessel is ideal if operability is the focus. The 50 mL vessel is a better selection if the focus is on sample processing volume or analysis sensitivity.
- The 50 mL vessel offers simple one-touch attachment and removal.
- One to six vessels can be processed at a time. JASCO offers the single vessel type or the six-vessel type depending on the frequency of samples being measured.

# Supercritical Fluid Preparative Supercritical Fluid Chromatography





The above photo shows a preparative supercritical fluid chromatography system that scales up the analysis level. The figure to the above left is an example of using an I.D. 10 mm diameter x 250 mm optical separation column on this system, injecting 250 mg of warfarin sample each time, using a circular dichroic (CD) detector for detection, outputting UV and CD at the same time as g-factor, and monitoring the position of the good state of optical purity while isolating with high efficiency. The figure to the above right shows the chromatograms obtained through continuous measurement.



#### JASCO INTERNATIONAL CO., LTD.

4-21, Sennin-cho 2-chome, Hachioji, Tokyo 193-0835, Japan Tel: +81-42-666-1322, Fax: +81-42-665-6512 www.jascoint.co.jp

#### JASCO EUROPE s.r.l.

Via Luigi Cadorna 1, 23894 Cremella (Lc), Italy Tel: +39-039-9215811, Fax: +39-039-9215835, www.jasco-europe.com

#### ABL&E-JASCO Magyarország Kft.

H-1116 Budapest, Fehérvári út 130. Tel: 1-209-3538, Fax: 1-279-0472, E-mail: ablehun@ablelab.com

#### ABL&E-JASCO Polska Sp. z o.o.

PL-30-415 Kraków, ul. Wadowicka 12 Tel/fax: 012-267 7187, E-mail: ablepol@ablelab.com

#### ABL&E-JASCO Romania Comert si Servicii SRL

RO-400495 Cluj-Napoca, Calea Turzii 161 Tel/fax: 0264-594286, E-mail: ablerom@ablelab.com

#### ABL&E Handelsgesellschaft mbH

A-1011 Wien, Postfach 547 Tel: +43-1-586 2305, Fax: +43-1-586 9475, E-mail: ablevie@ablelab.com *BG, CZ, HR, SI, SK, SRB*